Suite 3, 2454 Gold Coast Highway Mermaid Beach Qld 4218

Postal PO Box 441 Mermaid Beach Qld 4218

Telephone 07 5527 7333 Facsimile 07 5527 7555 Email jay@crg.net.au www.crg.net.au

CRG Acoustics Pty Ltd ACN 151 847 255 ABN 11 708 556 182

CRGACOUSTICS

Ventilation Fan Noise Assessment, Propsoed New Greenhouse 67 Howards Road, Burringbar

(Lot 3 on DP1191595)

ENVIRONMENTAL NOISE IMPACT REPORT

Prepared for

Pocket Herbs & Produce Pty Ltd

30 November 2018

crgref: 17053 report Sheds 1_2 REV 1

1.0 INTRODUCTION

This report is further to our report dated 08/09/2017, and is required due to a proposal for another greenhouse located to the west of the existing greenhouse.

In undertaking this assessment, noise measurement of the installed fans in both greenhouses was conducted and through modelling, predictions of the fan noise emissions from operation of the two greenhouses were produced. Based upon the predicted noise impact levels, recommendations regarding acoustic treatment have been provided.

The investigations, data analysis, calculations and report have been produced by Jay Carter, B.Sc, Director of CRG Acoustics Pty Ltd. Jay has over 25 years experience in acoustics, having worked in both in government positions and in private practices. He has been the Secretary of the Australian Acoustical Society Queensland Branch, and is a recognised expert in Planning & Environment Courts in New South Wales and Queensland. Jay has produced over 2,500 noise impact assessments across Queensland, and New South Wales, with some work in Victoria.

2.0 DESCRIPTION OF THE DEVELOPMENT

The parcel of land is described as Lot 3 on DP1191598 and is occupied by a plant nursery that produces edible herbs. A new greenhouse (Greenhouse 2) is located to the western boundary of the site, being a similar construction to the existing Greenhouse 1. The greenhouses are constructed of plastic, and have operable walls and roof to facilitate ventilation. Electric Horizontal Airflow Fans with variable speed drive are suspended above the production area, and operate 24 hours per day, with 4 fixed pedestal fans for improved airflow, and 3 freestanding personal pedestal fans for worker comfort are installed in Greenhouse 1. The fans in each greenhouse are as follows:

GREENHOUSE 1

GREENHOUSE 2

8 Electric Horizontal Airflow Fans.

- 17 Electric Horizontal Airflow Fans;
- 4 Fixed Pedestal Fans;
- 3 Personal Pedestal Fans.

The site is bounded by Howards Road to the northeast, agricultural land across Howards Road, with a dwelling immediately adjacent to the north west at 75 Howards Road on Lot 2 on DP848007. The topography of the site and surrounding parcels of land rises up towards the north. For site location refer to Figures 1 and 2 in Appendix A.

Noise testing was conducted in September 2018 of the new greenhouse, which resulted in a further reduction in fan speeds, to reduce noise emissions. A second round of testing in November 2018 of the fans was undertaken, following adjustments to the speed controllers. This second test took into account the additive effects of both Greenhouse 1 and Greenhouse 2.

Noise from operation of the ventilation fan systems in the two greenhouses has been assessed in accordance with the "*NSW Industrial Noise Policy*" to ensure compliance with the Policy. As the dwellings adjacent at 75 Howards Road is the nearest to the subject site, we have focussed on this receiver.

3.0 NOISE SURVEY

3.1 Instrumentation

The following equipment was used to record noise levels:

- Rion NC 73 Calibrator;
- BSWA 309 Sound Level Meter;
- Rion NL 21 Environmental Noise Logger.

All instrumentation used in this assessment hold current calibration certificate from a certified NATA calibration laboratory.

3.2 Background Noise Monitoring Methodology

Background noise measurements were undertaken using the Long Term Method as defined under the Noise Policy for Industry. Levels were recorded over 7 days to ensure a good statistical sample of background noise levels. The Noise Policy for Industry states the following with respect to Long Term Monitoring:

The long-term background noise measurement procedure should be used during the planning and consent stage for developments that have the potential to cause significant noise nuisance. Both the type of development and its proximity to noise-sensitive locations are important elements to be considered in deciding whether the long-term method is the most appropriate.

Some examples of developments that may present a high risk of noise impact include:

- extractive industries (for example, mines and quarries)
- industrial developments (for example, bitumen plants, coal works, crushing and grinding works, drum re-conditioning, power stations, refineries and timber mills).

A logger was located towards the northwestern boundary of the subject site. The microphone was in a free-field location, approximately 1.2m above ground and was chosen to reflect acoustical conditions at the adjacent dwelling. The logger was screened by an onsite shed to the greenhouse building, and fan noise was not audible. Refer to Figure 2 in Appendix A for the logger location.

The logger was set to record noise statistics in 15 minute blocks continually between Friday 17/03/2017 and Friday 22/03/2017. A major weather event occurred during the testing session, and the recorded shut down on the Sunday night. For this reason, we have assessed against the minima background noise levels. All measurements were conducted generally in accordance with Australian Standard AS 1055:1997 – "Acoustics-Description and measurement of environmental noise". The operation of the sound level logging equipment was field calibrated before and after the measurement session with no significant drift from the reference signal recorded.

3.3 Background Noise Monitoring Results

Table 1 presents the measured noise levels at the logger location. Graphical presentation of the measured levels is in Appendix B. Rating Background Levels (RBLs) were not calculated in accordance with the *"NSW Industrial Noise Policy"* due to weather effects.

	Measured Level LA90 dB(A)					
Background Noise	Daytime	Evening	Night			
	(7am to 6pm)	(6pm to 10pm)	(10pm to 7am)			
Friday 17/03/17	34	38	31			
Saturday 18/03/17	36	32	23			
Sunday 19/03/17	-	-	23			
Determined Background	35	30	23			

Table 1: Measured background noise levels at the logger location.

It is concluded that the daytime level of 35 dB(A) and evening level of 30 dB(A) are reasonable, and that the night time level of 23 should be adjusted up to 30 dB(A) in accordance with the requirements of the "*NSW Industrial Noise Policy*" (re: Section 3.1.2, Page 24 of the Policy see Appendix "A" for an extract of the Policy). It is noted that the *Noise Policy for Industry* states that if daytime background noise levels are below 35, then the daytime level be set to 35 dB(A).

The above levels when adjusted to reflect the *Industrial Noise Policy* are below the day and evening and equal to those cited for "Areas with negligible transportation" in Australian Standard AS 1055:1997 – "*Acoustics-Description and measurement of environmental noise*" (refer to Appendix "A" for an extract of the Standard).

3.4 Noise Measurements

As the noise limits are quite low, and the effect of extraneous noise interfering with noise levels from the site (e.g. birds, wind in vegetation, aircraft, road traffic, and other plant and equipment used in other properties), use of logging equipment is not a practical option to record noise impacts from the subject site. Logger data does not identify the actual source of noise, and it is therefore not possible to state that noise recorded on the logger is actually from the sources under investigation. The best means of determining impact is from direct attended observation using hand held equipment, which allows the observer to identify the noise source, and exclude extraneous noise from the measurements.

Fan Noise

Fan noise levels were recorded at 30m from the dwelling at 75 Howards Road (in accordance with the measurement methodology detailed in Section 2.6 of the Noise Policy for Industry), which was approximately 9m from the nearest point of the greenhouse 2, and 46m from greenhouse 1. The following operational scenarios with Greenhouse 1 (GH 1) and Greenhouse 2 (GH2) were assessed:

Greenhouse 1 & 2, daytime mode. GH1 Horizontal Air Flow Fans at "55% speed" GH2 Horizontal Air Flow Fans at "Speed 3", Fixed Pedestal Fan and Personal Fans operating Greenhouse 1. Greenhouse 1 Roof/ walls closed, Greenhouse 2 Roof/ walls closed.

Greenhouse 1 & 2, daytime mode. GH1 Horizontal Air Flow Fans at "55% speed" GH2 Horizontal Air Flow Fans at "Speed 3", Fixed Pedestal Fan and Personal Fans operating Greenhouse 1. Greenhouse 1 Roof open, Greenhouse 2 roof / walls open.

Greenhouse 1 & 2, night mode. GH1 Horizontal Air Flow Fans at "20% speed" GH2 Horizontal Air Flow Fans at "Speed 1", Fixed Pedestal Fan and Personal Fans off. Greenhouse 1 Roof open, Greenhouse 2 roof / walls open.

Greenhouse 1 & 2, night mode. GH1 Horizontal Air Flow Fans at "20% speed" GH2 Horizontal Air Flow Fans at "Speed 1", Fixed Pedestal Fan and Personal Fans off. Greenhouse 1. Greenhouse 1 Roof/ walls closed, Greenhouse 2 Roof/ walls closed.

The Operator advised as to the roof / wall openings on the day, as the greenhouses were obscured from view by vegetation.

It is noted that there are no significant low frequency components to the noise identified, testing was not undertaken in "C" weight.

Photographs of the Fixed Pedestal Fans and Personal Fans are presented in Photograph Sheet 1, attached.

Levels were not recorded at other dwellings, as moving further from the greenhouse resulted in noise levels being affected by extraneous noise typical of the locale (birdsong, wind in vegetation), and levels recorded were unreliable. We have assessed at the other dwellings through noise predictions.

Note that to avoid extraneous noise from birdsong, in many cases, the LAmin level has been used. This is a reasonable measure of noise from the fans, as the noise is continuous.

It is concluded that as the fan noise is broadband and continuous in nature, that no corrections are required for tonality or impulsiveness, in accordance with Fact Sheet C of the *Noise Policy for Industry*.

Fan Mode	$\begin{array}{c} Measured \ Level \ L_{Aeq} \ \ L_{Amin} \ dB(A) \ at \\ 30m \ from \ Dwelling \ at \ 75 \ Howards \ Rd \end{array}$		
GH 1 & GH 2 Daytime Mode Walls & Roof Closed	37		
GH 1 & GH 2 Daytime Mode Walls & Roof Open	38		
Daytime Criteria	40		
GH 1 & GH 2 Night Mode Walls & Roof Open	31		
GH 1 & GH 2 Night Mode Walls & Roof Closed	30		
Evening & Night Criteria	35		

Table 3: Measured noise level at 30m from the dwelling at 75 Howards Road.

It is noted that there is little overall noise reduction between the open and closed greenhouse mode, as the building external sheeting is relatively lightweight and has relatively low noise containment properties. There is an audible change in the sound between open and closed, but due to the fact that the sheet materials do control high frequencies (but not lower frequencies). For this reason, whilst we are advised that Greenhouse 1 walls were closed but the roof open, this would make little difference to the measured noise levels.

Boiler Noise

Noise from boiler operation was undertaken on 07/11/2018. The boiler is enclosed in a metal shed, with a roller door facing west. Testing was undertaken with roller door closed, as this is normal operating mode. Boiler noise was inaudible at the test location at 75 Howards Road, therefore, testing was undertaken in close proximity to the shed.

The boiler was run at "High" and "Low" fire setting, with the equipment typically running at "high" at start-up and then ramping to "Low" to maintain temperature once the required temperature has been met. The boiler does not emit tonal, impulsive or significant low frequency noise, therefore there are no corrections required for noise character.

The following levels were recorded:

•	"High" fire mode:	46 dB(A) at 3m from the shed;
•	"Low" fire mode:	Inaudible at $3m$ from shed. Ambient noise levels at $43 \text{ dB}(A)$.

The boiler is used overnight between mid June to mid September, depending upon the weather.

Emergency Generator Noise

Noise from Emergency Generator operation was undertaken on 07/11/2018. Levels were recorded at 8m from the generator set enclosure. The noise is described as being similar to a diesel truck engine.

• 56 dB(A) at 8m from generator enclosure

The generator does not emit tonal, impulsive or significant low frequency noise, therefore there are no corrections required for noise character.

The generator is used in power outages, which occur irregularly.

Irrigation Feed Pump Noise

Noise from the Irrigation Feed Pumps located on the eastern side of the growing space of Greenhouse 1 was tested in 07/11/2018. We were advised by the Operator that the pumps do not have speed adjustment, but run at a single speed at all times. The pumps do not emit tonal, impulsive or significant low frequency noise, therefore there are no corrections required for noise character.

The following levels were recorded from all irrigation feed pumps in operation:

• 61 dB(A) at 2m from centre of pump cluster

Excavator Noise

Noise from the excavator was recorded on 07/11/2018. The equipment was under normal operating engine speeds, with testing undertaken with full exposure to the engine exhaust.

• 75 dB(A) at 2m from excavator

Forklift Noise

Noise from the excavator was recorded on 07/11/2018. The equipment was under normal operating engine speed, to lift a pallet, with testing undertaken with full exposure to the engine exhaust.

• 77 dB(A) at 2m from forklift

Noise from Potting Machine & Air Compressor in Shed

Noise from the potting machine and air compressor located in the main metal shed to the south of Greenhouse 1 was recorded on 07/11/2018. The equipment was under normal operating conditions. The potting machine is located adjacent to the south-western roller door of the shed, with the air compressor located inside on the southern wall of the shed near the south-western roller door. Testing was undertaken to the eastern boundary of 75 Howards Road, and outside the southwestern roller door (nearest the machine) with the southwestern roller door closed, but the southeastern roller door open to allow movement of soil to the potting machine.

Doors Open

- 46 dB(A) at 75 Howards Road (+5 dB correction for impulsive noise character)
- 72 dB(A) at 3m from shed (+5 dB correction for impulsive noise character)

As noise impacts are above the criteria at 75 Howards Road, closing doors was tested, with the southwestern door closed, and southeastern door open considered the solution.

Southwestern Door Closed

• 57 dB(A) at 3m from shed (+5 dB correction for impulsive noise character)

Mister / Fogger Noise

Noise from the combustion powered mister was recorded on 07/11/2018. The equipment was under normal operating speed.

• 94 dB(A) at 1m from unit

4.0 NOISE ASSESSMENT CRITERION

Noise Criteria for Protection of Amenity

For consistency, noise associated with the proposed expansion of the operation has been assessed against the "*NSW Industrial Noise Policy*", rather than the current version titled "*Noise Policy for Industry*" which has been issued since our involvement in this development began.

Essentially, the revised Policy is similar to the previous one, with main exceptions relevant to this assessment being more information regarding protection of sleep, which has been adopted in this report.

The criteria under the NSW Industrial Noise Policy is as follows:

 Control of intrusive noise impacts – The limit criteria for this assessment is as follows: L_{Aeq}, 15 min ≤ rating background level¹ + 5 dB;

•	Daytime (7am – 6pm Mon-Sat; 8am – 6pm Sun)	40 (RBL 35 + 5) dB(A) L _{eq} ;
•	Evening (6pm – 10pm)	$35 (RBL 30 + 5) dB(A) L_{eq};$
•	Night (remaining periods)	35 (RBL 30 + 5) dB(A) L _{eq} .

• Maintaining noise level amenity for residential premises. This is achieved by ensuring that the proposed development complies with the noise limit criteria set in Table 2.1 of the Policy. If we assume that the area is within a Rural Area (as defined in the Policy), the following applies:

Type of Receiver	Indicative Noise Amenity Area	Time of Day	Recommended L _{Aeq} Noise Leve dB(A) (see Note 8 in Section 2.2.1)		
(see No	Acceptable (See Note 11)	Recommended Maximum (See Note 11)			
Residence	Residence Rural Day				
		Evening	45	50	
		Night	40	45	

Table 2: Amenity Criterion Prescribed in the New South Wales EPA "Industrial Noise Policy".

The overall resulting criterion for the development is determined by comparing the amenity and intrusive noise criteria, and applying the lower of the two criteria. From the data and our calculations, the project noise assessment criterion is as follows:

- Evening (6pm 10pm)
- Night (10pm 7am)

40 dB(A) L _{eq} ;
35 dB(A) L _{eq} ;
$35 \text{ dB}(A) L_{\text{eq}}.$

¹ The rating background level is the overall single figure background level representing each assessment period (day/evening/night over the whole monitoring period.

Criteria for Sleep Disturbance Protection

The Noise Policy for Industry states the following limits with respect to protection of sleep disturbance in the night period:

- $L_{Aeq, 15 min} 40 dB(A)$ or the prevailing RBL + 5, whichever is the greater, and/or
- L_{AFmax} 52 dB(A) or the prevailing RBL + 15, whichever is the greater.

Noise from the fans and boiler pump (the plant items operating at night) are continuous in nature and do not emit high peaks of noise. For this reason, consideration of the L_{AFmax} criteria is not warranted, and only the L_{eq} level is considered relevant.

To prevent sleep disturbance, an external limit of 40 dB(A) L_{Aeq} , $_{15 min}$ applies at the nearest dwellings. This is 5 dB lower than the established amenity criteria detailed above for the evening and night period. For this reason, sleep disturbance will be prevented by ensuring compliance with the criteria stated on the previous page, and reiterated as follows:

• Daytime (7am – 6pm)	40 dB(A) L _{eq} ;
• Evening (6pm – 10pm)	35 dB(A) L _{eq} ;
• Night (10pm – 7am)	35 dB(A) Leq.

5.0 PREDICTED NOISE IMPACTS

As extraneous noise makes noise level measurement impossible at the dwellings, apart from the adjacent property at 75 Howards Road, noise prediction modelling has been used to assess impacts at dwellings further separated from the site than the dwelling at 75 Howards Road. Noise impacts have been assessed at the following receivers:

- 47 Howards Road, to the immediate southeast, approximately 100m from the existing greenhouse. This receiver is on land at the same relative level as the subject site.
- 74 Howards Road, to the north across the road, approximately 150m from the existing greenhouse. This receiver is on land elevated above the subject site.
- 75 Howards Road, to the immediate west, approximately 69m from the existing greenhouse. This is the nearest receiver, on land at the same relative level as the subject site.
- 76 Howards Road, to the east across the road, approximately 100m from the existing greenhouse. This receiver is on land elevated above the subject site.

The impact cited at 75 Howards Road is based upon measured levels, rather than predicted. Our assessment is viewed as a worst case scenario, due to the minimum distance separation applied (the external impact being 30m from the dwelling to the nearest point of the greenhouses), and assuming open windows for assessment of noise intruding inside dwellings. No screening in our prediction modelling has been included from buildings. Due to the close proximity to 75 Howards Road, we have not applied meteorological effects that affect noise propagation to that receptor.

An example calculation is attached to this report.

We predict the following impacts with all fans in both greenhouses in operation under both operational "Daytime" and "Night" speeds and configurations, with the greenhouses in "open" and "closed" roof / wall configuration (refer to Section 3.4 for fan speed information). We have also included assessment criteria under the *Industrial Noise Policy* (external impact), and levels inside dwellings from Australian Standard AS2107: 2016 "Acoustics – Recommended design sound levels and reverberation times for building interiors".

	Predicted External Impact Level, Shed Open SPL dB(A) Leq			
Receiver Location	Day Mode	Night Mode		
30m from Dwelling 47 Howards Rd	34	27		
30m from Dwelling 74 Howards Rd	28	21		
30m from Dwelling 75 Howards Rd	38	31		
30m from Dwelling 76 Howards Rd	26	19		
Criteria	40	35		
	Predicted Indoor Impact Level, Shed Open SPL dB(A) Leq			
Receiver Location	Day Mode	Night Mode		
Inside Dwelling 47 Howards Rd	28	21		
Inside Dwelling 74 Howards Rd	21	14		
Inside Dwelling 75 Howards Rd	25	18		
Inside Dwelling 76 Howards Rd	20	13		
Criteria	30 - 40 25 - 30			

 Table 3: Predicted Noise Impact Levels at External Receiver and Inside Dwellings, with Greenhouse

 Roof/ Walls Open.

	Predicted External Impact Level, Shed Closed SPL dB(A) Leq			
Receiver Location	Day Mode	Night Mode		
30m from Dwelling 47 Howards Rd	33	26		
30m from Dwelling 74 Howards Rd	27	20		
30m from Dwelling 75 Howards Rd	37	30		
30m from Dwelling 76 Howards Rd	25	18		
Criteria	40	35		
	Predicted Indoor Impact Level, Shed Closed SPL dB(A) Leq			
Receiver Location	Day Mode	Night Mode		
Inside Dwelling 47 Howards Rd	28	21		
Inside Dwelling 74 Howards Rd	21	14		
Inside Dwelling 75 Howards Rd	25	18		
Inside Dwelling 76 Howards Rd	20	13		
Criteria	30 - 40	25 - 30		

 Table 4: Predicted Noise Impact Levels at External Receiver and Inside Dwellings, with Greenhouse

 Roof/ Walls Closed.



We predict the following impact levels from other plant and equipment items used in the operation:

	Predicted External Impact Level, SPL dB(A) Leq						
	Boiler	Generator	Irrigation	Excavator	Forklift	Mister	Potting
Receiver Location			Pumps				Machine
30m from Dwelling 47 Howards Rd	21	35	30	46	48	62	29
30m from Dwelling 74 Howards Rd	< 20	33	29	46	42	65	22
30m from Dwelling 75 Howards Rd	22	51	32	53	57	78	33
30m from Dwelling 76 Howards Rd	< 20	31	24	37	40	62	< 20
Criteria	35	35	35	40	40	40	40

 Table 5: Predicted Noise Impact Levels at External Receiver and Inside Dwellings, from Onsite Plant

 & Equipment.

6.0 RECOMMENDED ACOUSTIC TREATMENTS

To ensure compliance with the noise limits, the following is recommended:

GREENHOUSE 1 (Eastern Greenhouse)

- During the evening and night period (between 6pm to 7am), all HAF fans may be in operation if run at VSD speed setting "20%".
- During the day period (between 7am to 6pm), all HAF fans may be in operation if run at VSD speed setting "55%".
- The HAF fans be controlled using a timer to control the different day and evening/night speeds.
- The HAF fan controller must hold the programming in the event of a power failure.
- The HAF fan controller settings must not be allowed to be altered without further acoustical assessment.
- The Fixed Pedestal Fan and Personal Fans may be used during the day period on "Low" speed setting (between 7am to 6pm).
- The Fixed Pedestal Fan and Personal Fans may be used during the day period on "Low" to "Medium" speed setting (between 7am to 6pm).

GREENHOUSE 2 (Western Greenhouse)

- During the evening and night period (between 6pm to 7am), all HAF fans may be in operation if run at speed setting "1".
- During the day period (between 7am to 6pm), all HAF fans may be in operation if run at speed setting "3".
- The HAF fans be controlled using a timer to control the different day and evening/night speeds.
- The HAF fan controller must hold the programming in the event of a power failure.
- The HAF fan controller settings must not be allowed to be altered without further acoustical assessment.
- No Fixed Pedestal Fan and Personal Fans may be used.

The requirements set out in the Noise Management Plan be applied for control of noise from the operation.

7.0 DISCUSSION & CONCLUSION

This report is further to our previous assessments and is required to assess the impacts from a new greenhouse located to the northwestern part of the Nursery site. This assessment takes into account the additive effect of both Greenhouses being in operation.

Sleep disturbance and protection of amenity has been considered in this report, and is an expansion on the previous assessments that focussed solely on fan noise.

Subject to the recommended fan speeds and numbers being operated, noise from the ventilation system in the existing greenhouse will meet the determined noise limits of 35 dB(A) L_{eq} at night, and 40 dB(A) L_{eq} in the daytime. These criteria covers both protection of amenity and prevention of sleep disturbance.

We have also considered the benefits in construction of acoustical barriers, and note that for a barrier to be effective, it would need to be greater than 3m in height, as the HAF fans are elevated in the greenhouses. We also of the opinion that the barriers are not required to control noise from the fans, as through limiting speeds, the noise output can be accordingly reduced to acceptable levels.

Noise from other plant and equipment items (being Boiler, Irrigation Pumps and Potting Machine) operation is predicted to meet the established noise limit criteria at all receptors, subject to the recommendations of the Noise Management Plan being observed and maintained.

Operation of Emergency Generator is predicted to exceed the criteria at the adjacent dwellings at 75 Howards Road, with other exceedances predicted from use of mister / fogger, excavator and forklift at all nearest dwellings. As these items are used sporadically, and can be reasonably expected to be used as part of rural operations, it is submitted that control of these devices through limitation in hours of use and intensity of use via application of a Noise Management Plan is appropriate.

Overall, assuming that the fans are controlled in accordance with the recommendations in Section 6 of this report, noise from operation of the two Greenhouses will comply with the requirements of the New South Wales EPA "*Industrial Noise Policy*".

Report Compiled By:

JAY CARTER BSc Director

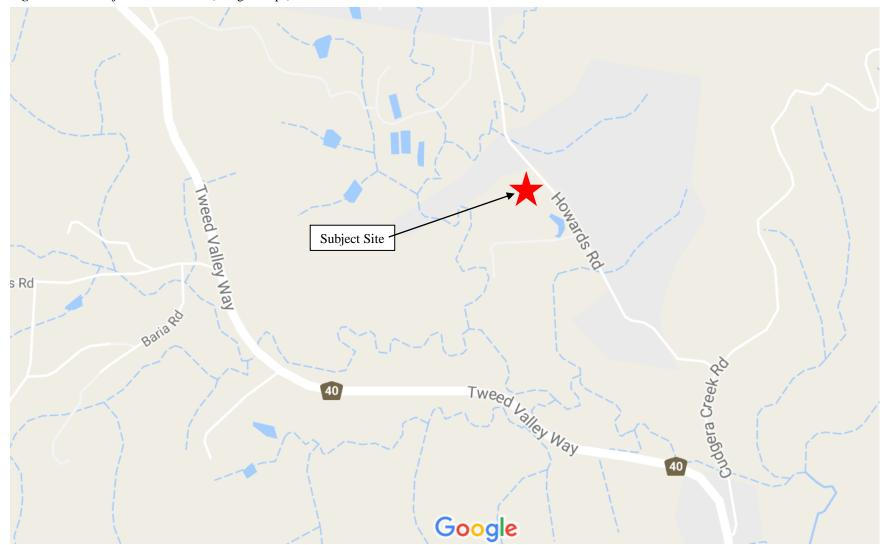


APPENDIX A

Subject Site Location and Surrounds

CRGACOUSTICS

Figure No. 1: Subject Site Location (Google Maps).



d Howards pd Dwelling • reenhouse 2 Howards Rd **Greenhouse 1** Logger Location Howards Google

Figure No. 2: Subject Site, Surrounding Environs and Logger Location (Google Maps).

Photograph Sheet 1



Photograph 1: HAF fans installed in the facility





Photograph 2: Personal Fan

Photograph 3: Fixed Pedestal Fan

Extract from Australian Standard AS 1055:1997 – "Acoustics-Description and measurement of environmental noise".

AS 1055.2-1997

APPENDIX A

9

ESTIMATED AVERAGE BACKGROUND A-WEIGHTED SOUND PRESSURE LEVELS $(L_{\rm A90,7})$ FOR DIFFERENT AREAS CONTAINING RESIDENCES IN AUSTRALIA

(Informative)

This Appendix may only be used as a guideline. Whenever possible values of $L_{A90,T}$ shall be measured in accordance with Clause 4.2.1. Where the measured values are obtainable, this Appendix shall not be used.

		Average background A-weighted sound pressure level, $L_{{\rm A90,T}}$						
Noise area category (Notes 1 and 2)	Description of neighbourhood	Monday to Saturday			Sundays and public holidays			
		0700-1800	1800-2200	2200-0700	0900-1800	1800-2200	2200-0900	
R1	Areas with negligible transportation	40	35	30	40	35	30	
R2	Areas with low density transportation	45	40	35	45	40	35	
R3	Areas with medium density transportation or some commerce or industry	50	45	40	50	45	40	
R4	Areas with dense transportation or some commerce or industry	55	50	45	55	50	45	
R5 (See Note 3)	Areas with very dense transportation or in commercial districts or bordering industrial districts	60	55	50	60	55	50	
R6 (See Note 3)	Areas with extremely dense transportation or within predominantly industrial districts	65	60	55	65	60	55	

NOTES:

1 The division into noise area categories is necessary in order to accommodate existing sound levels encountered at residential sites in predominantly commercial or industrial districts, or in areas located close to main land transport routes, i.e. road and rail.

2 The noise area category most appropriate should be selected irrespective of metropolitan or rural zoning and will vary from location.

3 Some industrial and commercial sites are not predominant sources of high background sound levels.

COPYRIGHT

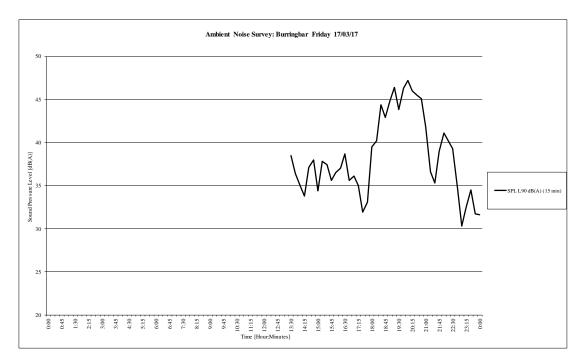
Extract from Section 3.1.2, Page 24 of the Industrial Noise Policy

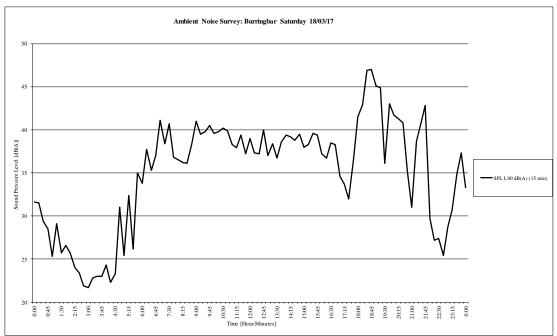
Rating background level (RBL)—the overall singlefigure background level representing each assessment period (day/evening/night) over the whole monitoring period (as opposed to over each 24-hour period used for the assessment background level). The rating background level is the level used for assessment purposes. Where the rating background level is found to be less than 30 dB(A), then it is set to 30 dB(A).

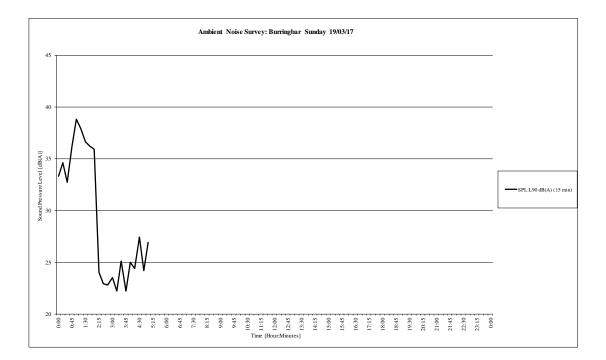


APPENDIX B

Measurement Results







Source level			
Day Mode Roof / Walls Open	38	dB(A)	at 9m
Night Mode Roof / Walls Open	31	dB(A)	at 9m
Distance to 47 Howards Rd	80	m	_
Distance attenuation	-6	dB(A)	
Weather correction	2	dB(A)	
Impact at dwelling Day Mode	34	dB(A)	
Impact at dwelling Night Mode	27	dB(A)	
Distance to 74 Howards Rd	71	m	
Distance attenuation	-12	dB(A)	
Weather correction	2	dB(A)	
Impact at dwelling Day Mode	28	dB(A)	
Impact at dwelling Night Mode	21	dB(A)	
Distance to 75 Howards Rd	9	m	
Distance attenuation	0	dB(A)	
Weather correction	0	dB(A)	
Impact at dwelling Day Mode	38	dB(A)	
Impact at dwelling Night Mode	31	dB(A)	
Distance to 76 Howards Rd	103	m	
Distance attenuation	-14	dB(A)	
Weather correction	2	dB(A)	
Impact at dwelling Day Mode	26	dB(A)	
Impact at dwelling Night Mode	19	dB(A)	